

RING SIZE GUIDE

RING SIZE

USA

5

5 ½

6

The easiest way to find your ring size is to measure the circumference of the finger or the internal diameter of an existing ring that fits you well.

To Measure Your Finger:

Step 1: Grab a tape measure, string or strip of paper.

Step 2: Wrap it around the finger you'll wear the ring on and mark the point of overlap.

Step 3: Lay the string or paper used to measure on a ruler (provided below) and note the measurement.

Step 4: Use the table provided to determine your ring size.

To Measure an Existing Ring:

Step 1: Choose a ring that fits well.

Step 2: Measure the interior diameter of the ring in centimeters (cm).

Step 3: Use the table provided to determine your ring size.

tween sizes, we b. We also recommend

Note: If you are in between sizes, we recommend sizing up. We also recommend sizing up by $\frac{1}{2}$ a size for thicker rings.

5.31 53.1 6 1/2 5.44 54.4 7 5.57 7 1/2 55.7 5.70 57.0 8 5.83 58.3 8 1/2 5.95 59.5 9 6.08 60.8 9 1/2 6.21 62.1 10 6.34 63.4 10 ½ 6.46 64.6 11 6.59 65.9 11 ½ 12 6.72 67.2 6.85 12 ½ 68.5 6.97 69.7 13

FINGER

CIRCUMFERENCE

(MM)

49.3

50.6

51.9

FINGER

CIRCUMFERENCE (CM)

4.93

5.06

5.19

For additional sizing, or questions regarding your measurements, please call us at 1.866.4BICEGO or email us at contact@marcobicego.com.

Before printing the ruler below, assure that your scale is set to 100% in printer settings. To check that the format is in the correct scale, you can place your credit card below. If the length corresponds, the format is correct.





BRACELET SIZE GUIDE

Most of our bracelets fit a wrist size ranging from 16.5 cm (6.5in) to 17.5 cm (6.9 in) in circumference.

To ensure that our standard size is suitable for you, check your wrist length by using a tape measure or, the ruler given below.

Before printing the ruler below, assure that your scale is set to 100% in printer settings. To check that the format is in the correct scale, you can place your credit card below. If the length corresponds, the format is correct.

Marco Bicego jewelry is handcrafted by our artisans, which may affect the length; hence, there might be a slight difference from the indicated length. Kindly note we have a tolerance of ± 1 mm.

For additional sizing, or questions regarding your measurements, plese call us at 1.866.4BICEGO or email us at contact@marcobicego.com.

PLACE YOUR CREDIT CARD HERE

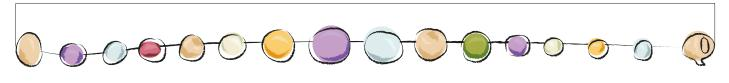
6.75"



7"



7.25"





OVAL BANGLE SIZE GUIDE

Our oval bangles are designed for a wrist size of 17-17.5 cm in circumference. To ensure that our standard size is suitable for you, check your wrist length by using a tape measure or the printable ruler given below.

Before printing the ruler below assure that your scale is set to 100% in printer settings. To check that the format is in the correct scale, you can place your credit card below. If the length corresponds, the format is correct.

All our jewels are handmade by our Master Craftsmen; hence, there might be a slight difference from the indicated length. Consider a tolerance level of 2 mm.

For additional sizing, or questions regarding your measurements, plese call us at 1.866.4BICEGO or email us at contact@marcobicego.com.

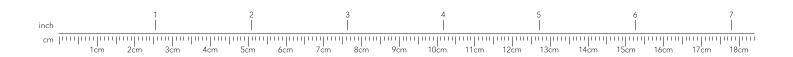
PLACE YOUR CREDIT CARD HERE

BANGLE CIRCUMFERENCE/ DIAMETER	MARCO BICEGO SIZE
6.125" / 1.97"	XS
6.5" / 2.17"	S
6.75" / 2.25"	М
7 / 2.56"	L

Note: Use these measurements as a guide to determine what sits comfortably on your wrist.



STANDARD SIZE: M CIRCUMFERENCE: 6.75" DIAMETER: 2.25"



To determine your round bangle size, use the measurement instructions below.

Step 1: Please have a tape measure handy or use the printable ruler provided.

Step 2: Tuck in your thumb close to your palm, as if you were slipping on a bangle, and wrap the measuring tape tightly around your knuckles. Note the measurement at the point of overlap. **This is your hand size.**

Step 3: Compare this size to the chart below to determine your Marco Bicego size.

Step 4: If you'd prefer to measure an existing bangle, use the Bangle diameter to help determine your size.

inches	BANGLE CIRCUMFERENCE		HAND SIZE	MARCO BICEGO SIZE
	7.25"-	diam 2.3"	<7.25"	EXTRA SMALL
	7.75"-	diam 2.5"	7.25"-7.75"	SMALL
	8.5"-	diam 2.6"	7.75"-8.25"	REGULAR
	8.75"-	diam 2.8"	8.25"-9"	LARGE

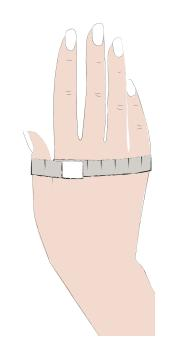
All Marco Bicego jewelry is hand crafted by our artisans, which may affect the length. Kindly note that we have a tolerance of +- 2mm.

Before printing the ruler assure that your scale is set to 100% in printer settings. To check that the format is in the correct scale, you can place your credit card below.

PLACE YOUR CREDIT CARD HERE

For additional sizing, or questions regarding your measurements, please call us at 1.866.4BICEGO or email us at contact@marcobicego.com.

ROUND BANGLE SIZE GUIDE





NECKLACESIZE GUIDE

We offer a wide range of necklaces across our collections, including long chains, collars, pendants and multi strand necklaces. All single strand necklaces are measured end to end. For multi strand necklaces the length is measured using the shortest strand.



For additional sizing, or questions regarding your measurements, please call us at 1.866.4BICEGO or email us at contact@marcobicego.com.

